

GO DEEPER

Transform business with IT

Investor Presentation Q4 FY 17

Product Engineering Enterprise IT Services Technology Infrastructure



DEPTH MAKES A DIFFERENCE

Disclaimer



This presentation may include statements which may constitute forward-looking statements. All statements that address expectations or projections about the future, including, but not limited to, statements about the strategy for growth, business development, market position, expenditures, and financial results, are forward looking statements. Forward looking statements are based on certain assumptions and expectations of future events and involves known and unknown risks, uncertainties and other factors. Sonata Software Limited (The "Company") cannot guarantee that these assumptions and expectations are accurate or exhaustive or will be realized. The actual results, performance or achievements, could thus differ materially from those projected in any such forward-looking statements. No obligation is assumed by the Company to update the forward-looking statements contained herein.

The information contained in these materials have not been independently verified. None of the Company, its Directors, Promoter or affiliates, nor any of its or their respective employees, advisers or representatives or any other person accepts any responsibility or liability whatsoever, whether arising in tort, contract or otherwise, for any errors, omissions or inaccuracies in such information or opinions or for any loss, cost or damage suffered or incurred howsoever arising, directly or indirectly, from any use of this document or its contents or omission or otherwise whatsoever in connection with this document, and makes no representation or warranty, express or implied, for the contents of this document including its accuracy, fairness, completeness or verification or for any other statement made or purported to be made by any of them, or on behalf of them, and nothing in this document or at this presentation shall be relied upon as a promise or representation in this respect, whether as to the past or the future. The information and opinions contained in this presentation are current, and if not stated otherwise, as of the date of this presentation. The Company relies on information obtained from sources believed to be reliable but does not guarantee its accuracy or completeness. The Company undertake no obligation to update or revise any information or the opinions expressed in this presentation as a result of new information, future events, developments or otherwise. Any opinions or information expressed in this presentation are subject to change without notice.

Sonata Vision



A world class firm
that is a benchmark for
Catalyzing Business
Transformation for our Clients,
Fulfilling Employee Aspirations &
Caring for our wider Community

through Depth of: Thought Leadership Customer Centricity Execution Excellence



For the Customers

IT Partner of choice for transformation thru deeper industry, technology & customer focus



For the Employee

A fun & fearless environment where the potential & passion for work flourishes



For the Community

CSR initiatives to support IT needs of projects with Social impact

Sonata Software – Corporate Structure



Sonata Software Limited									
Reporting Segment	Legal Entities	Geography	Nature of Business						
International IT Services	Sonata Software Ltd	India	 Digital IT solutions & services Product Engineering Services IT Consulting & Outsourcing Managed IT Services 						
	Sonata Europe Ltd	UK	Software Service & Development						
	Sonata Software GmbH	Germany	IT Program Mgmt. for Travel customers						
	Sonata FZ LLC	Dubai	Sales & MarketingAccount ManagementIT Program Management						
	Sonata Software North America	USA	 Onsite IT Services Account Management IT Program Management Sales & Marketing 						
	Sonata Software Qatar	Qatar	 Onsite IT Services Account Management IT Program Management Sales & Marketing 						
	Rezopia Inc	USA	Cloud based PaaS travel IT solutions platforms						
	Halosys	USA	Unified Enterprise Mobile Enablement platform						
	IBIS Inc	USA	Supply Chain solutions for Distributors, Manufacturers & Retailers						
Domestic Products & Services	Sonata Information Technology Ltd	India	 Distribution of packaged, Saas & PaaS based software products Domestic IT Services Onsite IT Services Account Management IT Program Management 						

Operating Business Lines





International Services

- Product Engineering & Enterprise IT solutions
- International footprint
- 29% of Co Revenues
- 79% of Co PAT



Technology Infrastructure

- IT Infrastructure Consulting, Licensing
 & Deployment
- Primary India footprint
- 71% of Co Revenues
- 21% of Co PAT



Industry Footprint





Travel





TO | OTA | Corporate | Air | Rail

Strategic Customers

- World leading Tour Operator
- Top NA Corporate Travel Co



Retail & Distribution







Hyper | Grocer | Apparel | CPG | Industrial

Strategic Customers

- World leading Retailer
- Global F&B CPG Leader



ISV





ERP | SCM | Travel | Retail

Strategic Customers

- Global Software Leader
- Top SMB ERP Co

Business Solutions Footprint



DIGITAL ENGAGEMENT

- **Omni-channel Commerce**
- **Analytics & Personalization**
- CRM, Loyalty
- Mobile & Social Business

Winning the Shift to Digital Commerce Top travel company

ENTERPRISE EFFICIENCY

- **ERP**
- SCM, HR & Finance
- BI & Analytics
- Mobile & Social Work

Direct Store Distribution **Solutions** Global CPG leader

IT COST MANAGEMENT

- Managed Services & Infrastructure
- Cloud & Virtualization
- Licensing

Remote Infrastructure Management Top European Retailer

















Engineering Solutions Footprint



PRODUCT INNOVATION

- Cloud engineering
- Mobile engineering
- Analytics integration

PRODUCT ENGINEERING

- Consult, Architect
- Develop, QA
- Performance Engineering
- Globalize and Localization

PROFESSIONAL SERVICES

- Professional Services
- Integration, Customization
- Sustenance Engineering
- Product support



Cloud & Mobile Enabled SaaS Migration Global SMB FRP ISV



End-to-end engineering services for an ERP World leading ISV



Premium managed product support
Leading cloud platform

Transformational Partner to Customers



Enabling a World Leader in Travel Retail stay ahead of the digital business shift

Evolution from brick and click to Omni-Channel business

20%+ YoY digital sales growth, 50%+ digital revenue

Front Office to Back Office IT systems services

300+ team of On-site and Off-shore mix;
 30% saving in IT costs, est > 50Mn E p.a.;
 50+ core applications transitioned,
 modernized; >80% Managed Services



10 Year Partnership Milestone

"Sonata is a very important extension of the team and over the years has made a **significant contribution to our success in serving our customers better than anyone else** in our business sector." Director IT

Transformational Partner to Customers



Partnering launch of a new ERP by a Global Software leader

Engineering Excellence

- Beta One thru to global roll-out stages with ERP & engineering skills
- Vertical solutions partner industry specific offering of core ERP

Value Added Services

- Engineering and integration services to partner eco-system globally
- Managed support with SLA adherence improved by over 30% to > 90%
- Go-to-Market partner with marquee Fortune
 500 clients wins and project implementations



10 Year Partnership Milestone

"Sonata has been an **important partner** in our ... journey for over a decade. The expertise they bring to the table makes **them a valuable part of the ecosystem..**, its partners and customers who seek to get more out of our enterprise class business solution. This 10 year anniversary is a significant milestone in our relationship with Sonata and we look to newer horizons ahead." VP Engineering

Way Forward: Platforms + Services for digital business



Consumer

IT Connected world - Seamless, Personalized, Social Commerce

Customer

Transform business to remain competitive with new technologies

Solutions that keep your business ready for a digital future

Travel: the future of Travel Experience

Retail & Distribution: grow with Brick & Click

ISV: future ready software

Competition

Large multi industry multi service providers, Niche technology specialist

Sonata

Digital Engagement: Integrated Omni-Comm. + Mobility + Analytics + Cloud based solutions
Industry specific IP led platforms + services

Turnkey partner for mid size (USD 500M+) customers in Travel, Retail & Distribution, ISV vertical

The Future – Industry specific Platform solutions



Next Gen Travel Experience



Rezopia Travel Experience Platform

- Search & Book across Web, Mobile, Shop & Call Centre channels
- On the fly packaging across Air, Rail, Hotel & ancillary service inventory
- Pre-Built Mobile & Analytics features
- Integration to leading GDS and ERP applications

Omni Channel Retailer



Brick & Click Retailing Platform

- Seamless Personalized Shopping Experience – In Store, Mobile, Online
- Pre-built Customer and Store mobile service Apps
- Pre-built big data Analytics platform
- Integrated to core Retail ERP

Digital Distribution



Modern Distribution Platform

- Advanced Supply Chain Software built-in functionalities like sales & operations planning, demand planning, revenue management.
- B2B Ecommerce
- Mobile Ordering & Fulfilment Apps
- Core ERP enabled on Microsoft Dynamics

Strategic acquisitions & builds to enable 'the Future'







Reservation, Distribution, Contracts & Operations on one single Cloud Platform



Core features of MADP, MAM, MBaaS & APIs on a single, unified mobile platform



Advanced Supply chain Software for Distributors, Manufacturers & Retailers



Big Data ready Retail Analytics Platform

Continuing to build, integrate and acquire platforms across Ecommerce, Analytics & DevOps to complete portfolio for 'Future Ready' IP led solutions.

Increasing impact on customer's digital solution needs





Top SMB ERP Company

Cloud & Mobile engineering ERP for SaaS enablement



World Leading Retailer

Engineering Omni Channel retail systems on a new technology stack



Top ANZ Rail Company

Enabling next-gen Rail reservation & ancillary services

Digital Travel Platform in Action

Drives customer service and ancillary revenue of a leading ANZ Rail Operator







Business Need: Upgrade reservations systems across core Rail and ancillary package sales

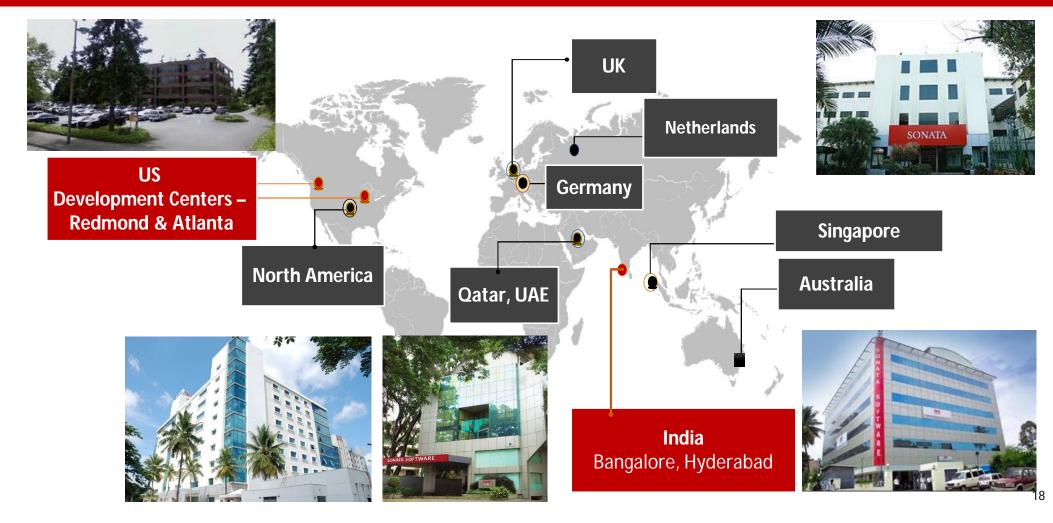
Solution: Rezopia Travel SAAS customized to next gen reservation systems


- Manage Services, Schedules, Inventory, Fares and Rules
- Multi-channel booking engine web, call center, stations and agents
- Dynamic shopping cart with ancillaries like hotels, transfers and activities
- Integration to back end SAP ERP for Financial data integration

Business Benefits: Cost effective, quick transition from legacy systems & continuous feature upgrades with releases

Global Service & Delivery Footprint







TIS: Strategic fit to overall Sonata business



- Strategic partnerships with leading technology providers Microsoft, SAP, Oracle, Appcelerator
- Relationships act an advantage in accessing emerging technology solutions
- 360 degree footprint across Engineering, Implementation, Go to Market in IT value chain in key technologies e.g. Dynamics AX

Wide portfolio of technology solutions

with leading and emerging partners



PORTFOLIO OF WORLD-CLASS ALLIANCES



























360 DEGREE CORPORATE FOOTPRINT PE | PDS Implement | GTM

End to End Capability on Technology Needs

IN-HOUSE SOLUTION CENTRE OF EXCELLENCE

Expert Deployment Team | Customer POC | Best Practices Templates NEW TECHNOLOGY
ADOPTION
SMAC | Platforms | Appliances

Cloud, MoovWeb, Exadata

EXPERTISE | RELIABILITY | SPEED

in accessing technology solutions

Keeping business prepared to compete...

with up to date technology infrastructure





- OS, Servers, Cloud & Virtualization
- Security, Identity & Access
- Infrastructure Management, Optimization & Support



- Communication & Collaboration
- Work Tools & Applications
- Onboarding & Support



- E. Comm, Digital Marketing, CRM, BI, Mobility, ERP, SCM
- IT Appliances
- Consulting & Support

Core Enterprise Infrastructure migration to Cloud for cost optimization

Leading Brewery Company

Patient care enhancement thru collaborative work tools for doctors

Leading Hospital Chain

Enhanced business responsiveness thru next gen IT Appliances

Leading Bank



Result Snapshot – Q4 FY 17 & FY 17



INR Crores

Description		For the Q	For the Year ended					
Description	31/Mar/17	31/Dec/16	QoQ	31/Mar/16	YoY	31/Mar/17	31/Mar/16	YoY
Revenues								
International IT Services	204.0	206.5	-1%	189.0	8%	815.4	706.8	15%
Domestic-Products & Services	511.8	415.7	23%	355.6	44%	1,734.1	1,250.1	39%
Consolidated	708.3	612.6	16%	540.9	31%	2,521.1	1,940.5	30%
EBITDA								
International IT Services	47.6	48.0	-1%	46.2	3%	185.0	184.3	0%
Domestic-Products & Services	14.0	14.9	-6%	14.9	-6%	58.3	* 58.4 *	0%
Consolidated	60.7	62.2	-2%	60.4	1%	240.3	* 239.4 *	0%
PAT								
International IT Services	32.0	30.5	5%	32.3	-1%	120.1	124.7	-4%
Domestic- Products & Services	8.4	8.2	3%	8.6	-2%	33.6	33.9	-1%
Consolidated	40.4	38.7	5%	40.8	-1%	153.7	158.6	-3%

^{*} Includes "exceptional Item" Interest income received of Rs. 7.7 crores during FY2016-17 as against Rs.3.7 crores in FY 2015-16 on Income-Tax refunds.

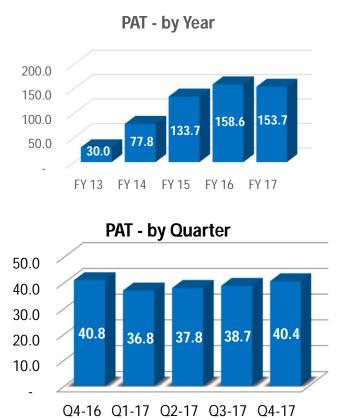
Consolidated - Financials



INR Crores







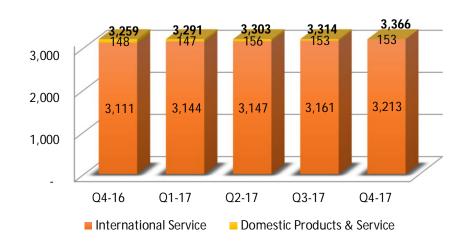
Note:

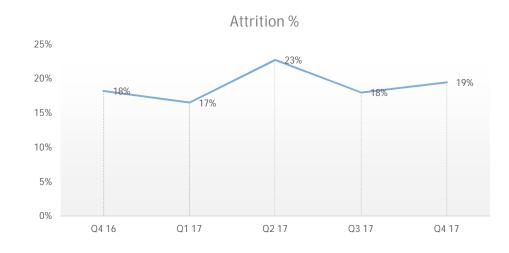
Q4-16 Q1-17 Q2-17 Q3-17 Q4-17

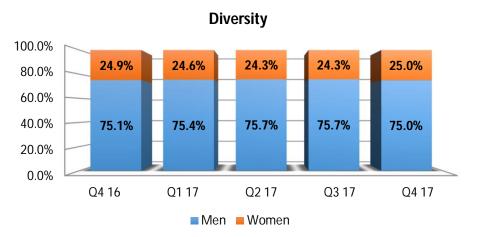
- 1. Q1-17 EBITDA and PAT includes exceptional income of Interest on IT Refund of Rs. 1.1 Cr for Domestic & Rs. 0.97 Cr for International Business.
- 2. Q4-17 EBITDA and PAT includes exceptional income of Interest on IT Refund of Rs. 0.95 Cr for Domestic & Rs. 4.68 Cr for International Business.

Consolidated – Human Capital





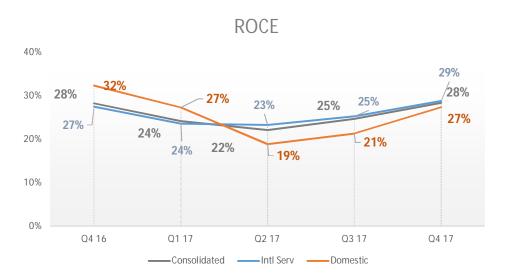


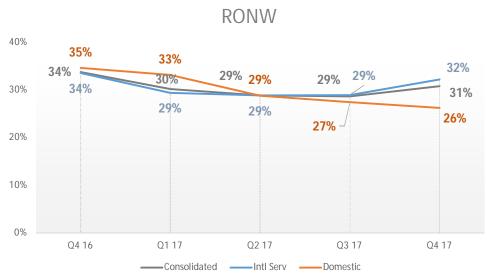




Consolidated - ROCE & RONW





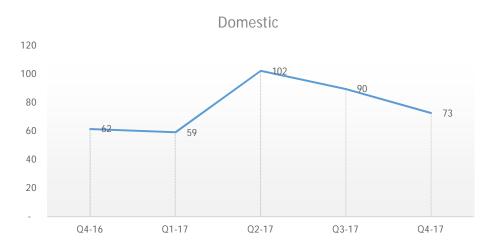


Consolidated - Day Sales Outstanding





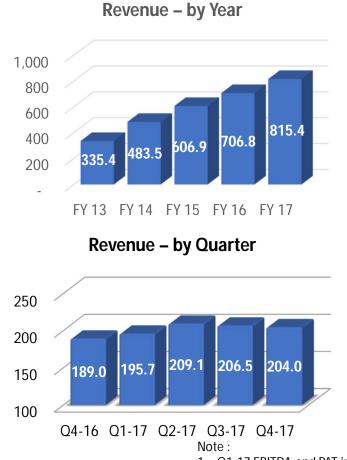


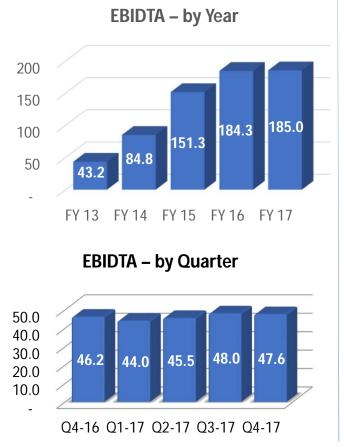


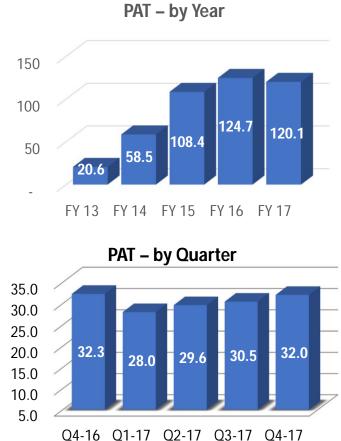
International IT services - Financials



INR Crores







- 1. Q1-17 EBITDA and PAT includes exceptional income of Interest on IT Refund of Rs. 0.97 Cr
- 2. Q4-17 EBITDA and PAT includes exceptional income of Interest on IT Refund of Rs. 4.68 Cr

International IT Services - Revenue Mix



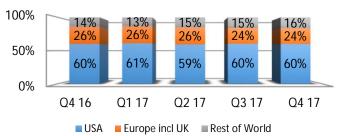
26%

27%

29%

Q4 17









Revenue Type

Vertical

23%

28%

31%

Q2 17

■ TTL ■ Retail Distribution ■ Others

27%

26%

30%

Q3 17

17% 24%

29%

30%

Q1 17

24%

31%

28%

Q4 16

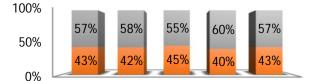
OPD

100%

50%

0%





Q1 17

Q4 16

Onsite / Offshore

■ Onsite ■ Offshore

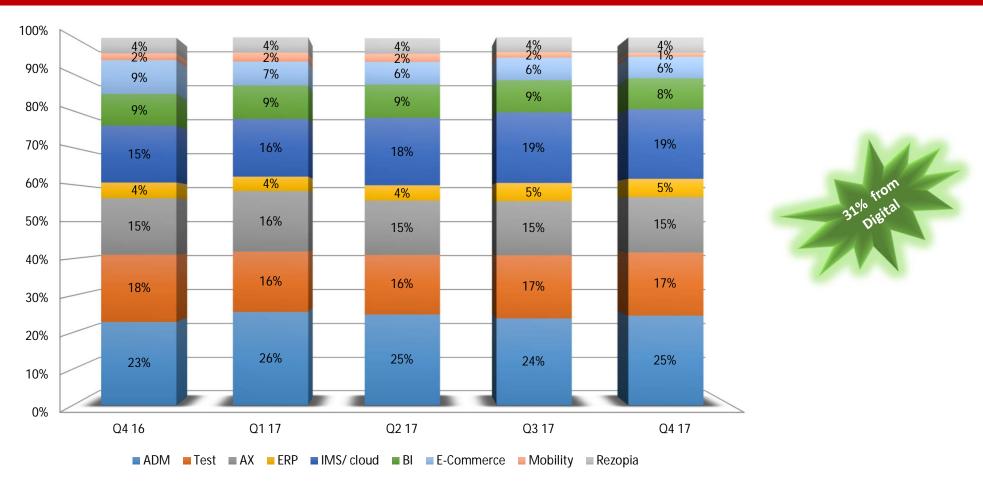
Q2 17

Q3 17

Q4 17

International IT Services - Revenue by Competency

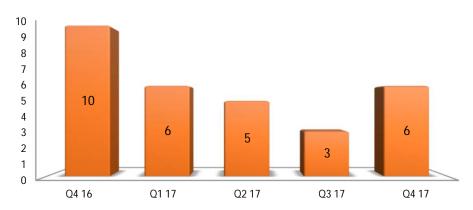




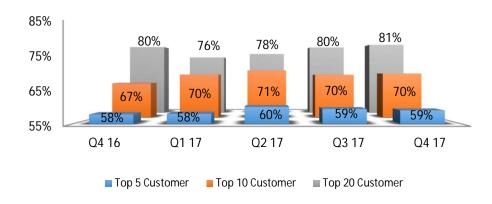
International IT Services - Revenue by Customers



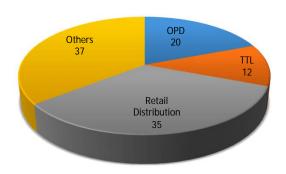
New Customers

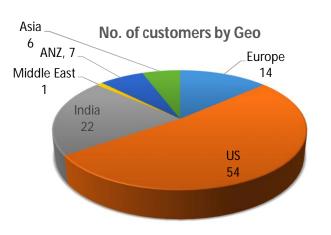


Revenue from Top ustomers



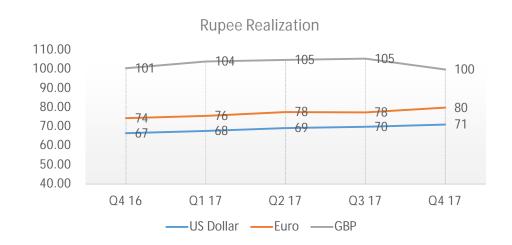
No. of customers by Vertical

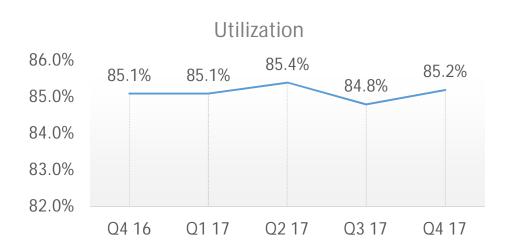




Utilization / Forward Cover Realization



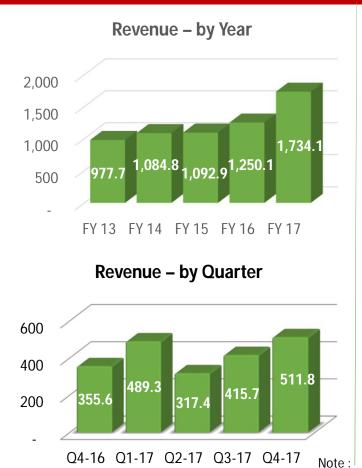


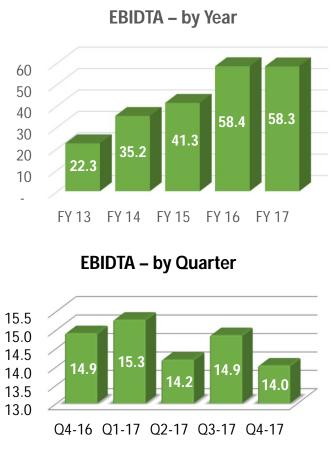


Domestic Product & Services - Financials

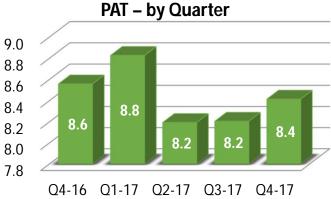


INR Crores









- 1. Q1-17 EBITDA and PAT includes exceptional income of Interest on IT Refund of Rs. 1.1 Cr
- 2. Q4-17 EBITDA and PAT includes exceptional income of Interest on IT Refund of Rs. 0.95 Cr

GO DEEPER

Transform business with IT



Thank You!

www.linkedin.com/company/sonata-software

www.facebook.com/sonatasoftware

www.twitter.com/sonata_software

www.sonata-software.com